

884 DECRYPTOR MINI

Quick-Start Guide

CONTENTS

Installing the Software / App Keyline Cloning Tool

User registration

Recover password

Check the smartphone / tablet USB-OTG capability

Link to your account

Unlink from your account

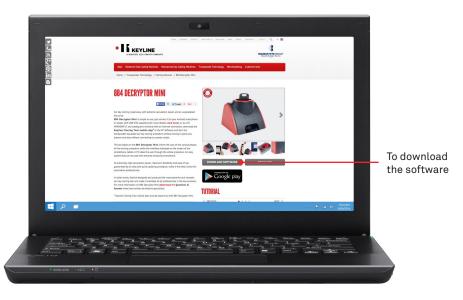


INSTALLING THE SOFTWARE / APP

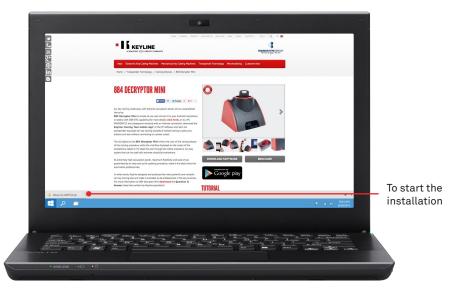
INSTALLING THE SOFTWARE

Procedure:

a. Access the www.keyline.it or www.keyline-usa.com website, then enter the 884 Decryptor Mini product page and download the software clicking on DOWNLOAD SOFTWARE.



b. Click twice to start the installation, then follow the instructions that appear in the interface to complete the installation.

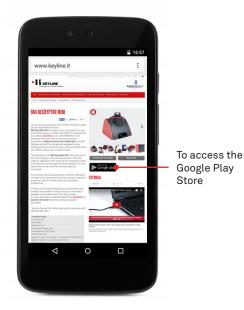





INSTALLING THE APP

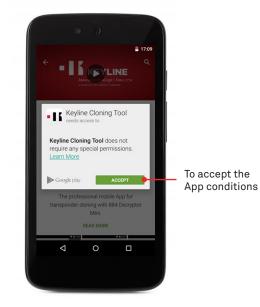
Procedure:

a. Access the www.keyline.it or www.keyline-usa.com website, then enter the 884 Decryptor Mini product page and access the Google Play Store clicking on the icon.



b. Press INSTALL, then press ACCEPT.

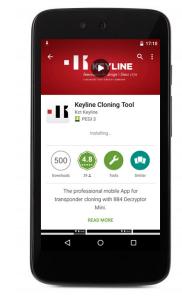







c. Wait for the downloading and installing processes to be completed.





d. After installing the App, press OPEN to launch the App.





USER REGISTRATION

THROUGH THE PC

Procedure:

a. Launch the program and press REGISTER to create a new account.



b. Insert your data

MY DATA Nume: John Stratume: Smith Evanue: Inflo@keylino.it Passende:			REGISTRATION	\equiv
Smith Email: Info@keyline.it Password:		MY DATA		2
Email: info@keyline.it Password:		Name*:	John	
Reserved:		Surname*:	Smith	-
Contrime United States Company: United States Company: Keyline Sp.A. Telephone: Key Specialist Gualification: Key Specialist Catoporties of Key autiling machines "Electronic key cutting machines		E-mail*:	info@keyline.it	- آ
passendth		Password*:	•••••	ا ٦
Keyline S.p.A. Teirphone: Fax: Guainforstorm: Key Specialist Catoprise of keya Catoprise of keya Extension of keya		Confirm password*:	•••••	ا ٦
Teirghonn: Fac: Guaintestor: Key Specialist Catoprise of Key Catoprise of Key Key Specialist Catoprise of Key Catoprise of Key		Country*:	United States	- I
Fac: Gustification* Catoposte of v copy bitmers: thereases are cathered and the cathere		Company*:	Keyline S.p.A.	
Gualification: Key Specialist Cotoporte of v Keys there: Versative cotting machines there: Tensponders cotting machines there: Tensponders cotting machines there: Tensponders cotting machines		Telephone:		ן ו
Categories of Keys Electronic key cutting machines Interest : Mechanical key cutting machines Transponders .		Fax:		η Ι
Interest : Mechanical key cutting machines Transponders -		Qualification*:	Key Specialist	
		Categories of interest :		
	📕 🔎 📼			- P al & 1024.0M
		-		annites tradition
The second s				reference - and



c. Press NEXT to access the "My products" section.



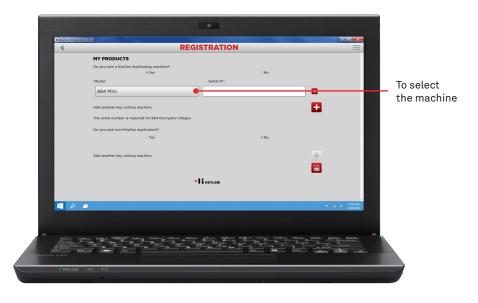
d. Insert your products, selecting YES under the questions "Do you own a Keyline duplicating machine?" and/or "Do you own non-Keyline duplicators?".

Hi Keyline Cloning		STRATION		\equiv
	MY PRODUCTS			To ins
	Do you own a Keyline duplicating machine?:			the K
	* Yes 🛑	ି No		Life R
	Model:	Serial N*:		mach
	Select ·		×	
			_	
	Add another key cutting machine		•	
	The serial number is required for 884 Decryptor Ultegra			
	Do you own non-Keyline duplicators?:			
	⊖Yes	* No		
	Add another key cutting machine		1.0	
			<u> </u>	
		KEYLINE		
	-	- REFERE		
📒 🔎				1024 AM 9/30/2014
				-
	The second			Contractor -
			anari ar annur	

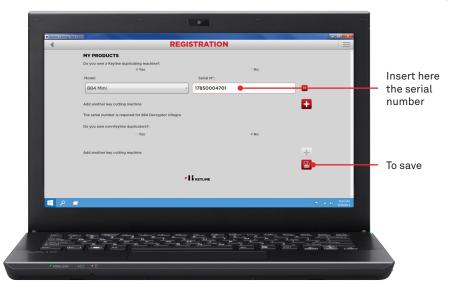
6



e. Select your machine from the drop-down menu.

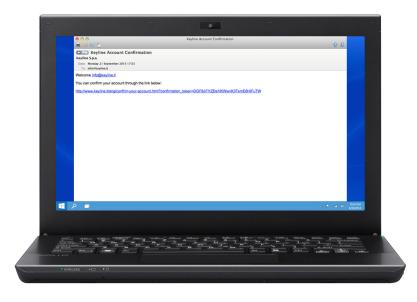


f. Insert the serial number, then click on the floppy disk icon to save the registration.





g. Check your e-mail inbox and select the link that you will receive from Keyline.



h. Confirm your account.

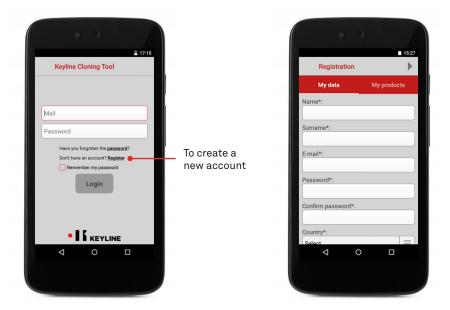




THROUGH THE APP

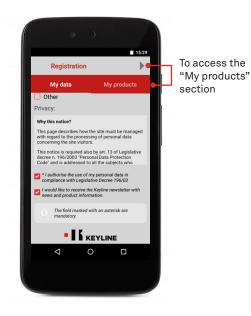
Procedure:

a. Launch the program and press REGISTER to create a new account.



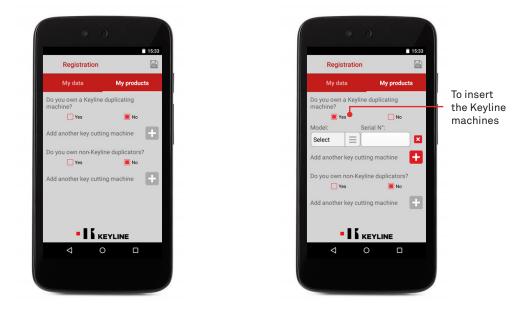
b. Insert your data, then press NEXT or "My products" to access the "My products" section.



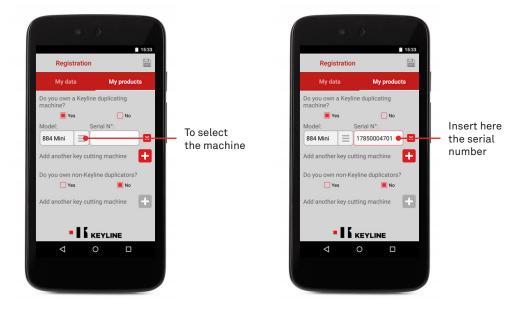




c. Insert your products, selecting YES under the questions "Do you own a Keyline duplicating machine?" and/or "Do you own non-Keyline duplicators?".

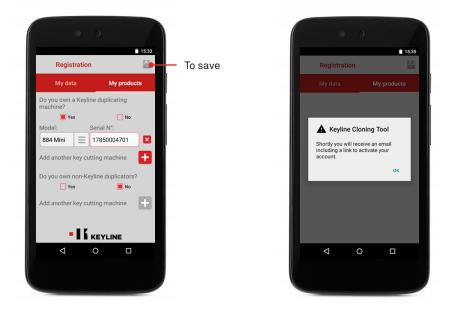


d. Select your machine from the drop-down menu, then insert the serial number.

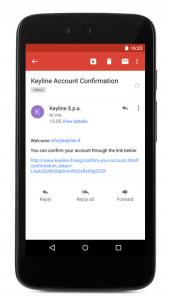




e. Click on the floppy disk icon to save the registration, then press OK.

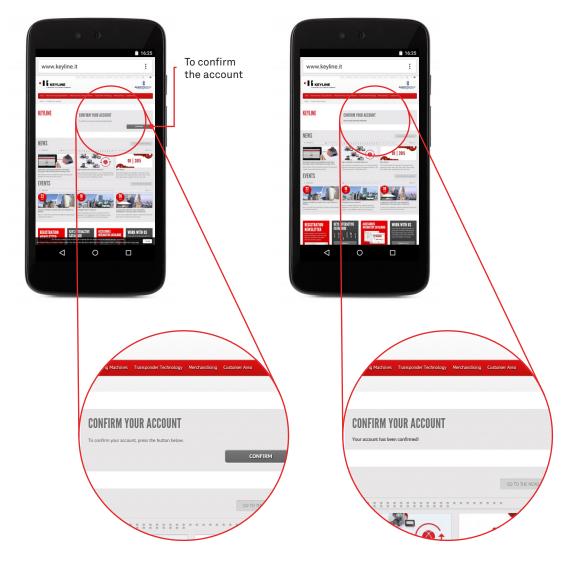


f. Check your e-mail inbox and select the link that you will receive from Keyline.





f. Confirm your account.





RECOVER PASSWORD

THROUGH THE PC

Procedure:

a. Launch the program, click on LOGIN and press PASSWORD to recover the password.

-	-	-
18 Keyline Cloning Tool 10.60		
4	KEYLINE CLONING TOOL	
	Info@keyline.it Password Menember my password Comm	To recover the password
1990 📲 🔎 💻		 P at 6 1024AM 930/204
• WIRELESS · + C • 0		

b. Insert your email and press SEND.

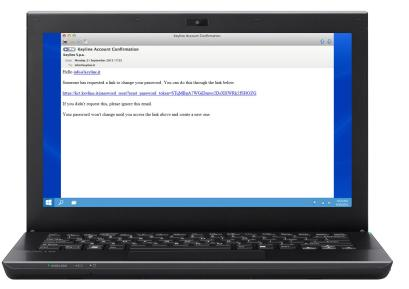




c. Press OK.

	The page at large / Act Anglower, it says: * Check your inflox Check your inflox Check your inflox
KEYLINE	PASSWORD RECOVERY Market a generation and their space fraction
Phage Stange Costs	e Représ SyA - PERINANDAN
• WIRELESS /+== • 0	

d. Check your e-mail inbox and select the link that you will receive from Keyline.

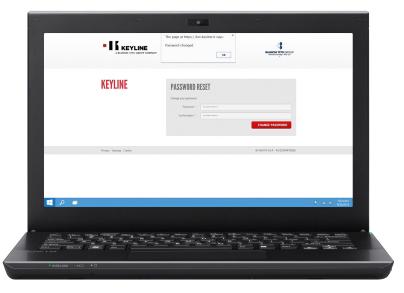




e. Insert the new password and click on CHANGE PASSWORD.



f. Press OK.

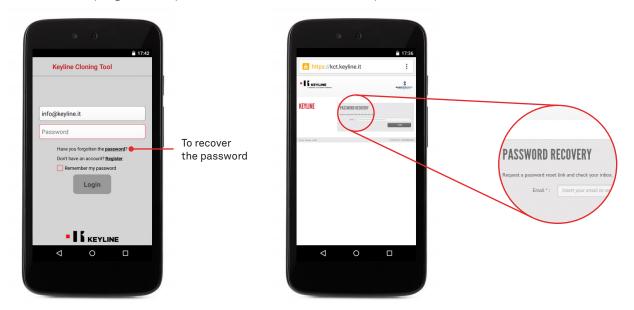




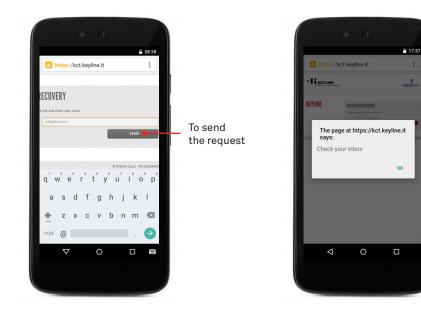
THROUGH THE APP

Procedure:

a. Launch the program and press PASSWORD to recover the password.

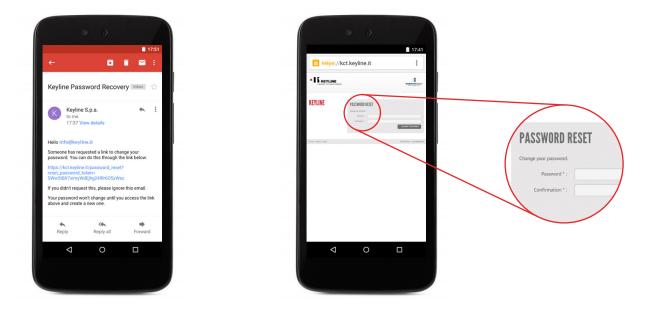


b. Insert your email and send the request, then press OK.

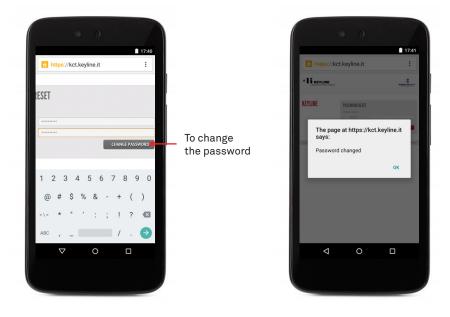




c. Check your e-mail inbox and select the link that you will receive from Keyline.



d. Insert the new password and click on CHANGE PASSWORD, then press OK.

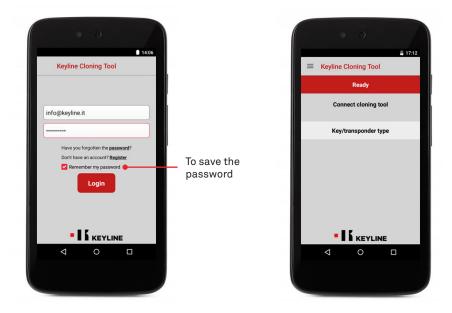




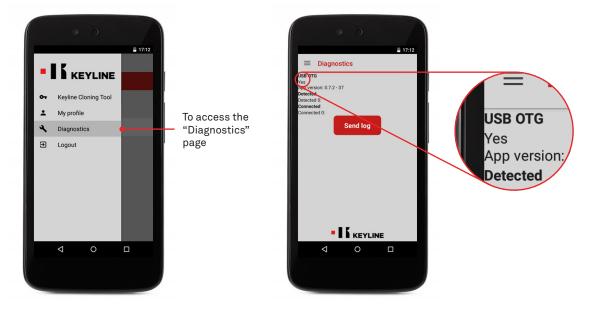
CHECK THE SMARTPHONE / TABLET USB-OTG CAPABILITY

Procedure:

a. Launch the program and log in to the App.



b. Select DIAGNOSTICS from the left side slider menu, then check if your smartphone/ tablet has USB-OTG capability.



c. It is also recommended to perform a final test to ensure the perfect connection for communication between the device and 884 Decryptor Mini.



LINK TO YOUR ACCOUNT

THROUGH THE PC

Procedure:

a. Launch the program and log in to the software.

-		-	
-16 Keytere Courry Tool 10.0.0	KEYLINE CLONING TOOL		
	Info e keyline.it Have you forgotten the passwerd? Login		To save the password
	• 15 KEVLINE		
🛋 🔎 🔳		-> 🔊 🛋 🛈 1024.4M	
• WIRELESS ++			

b. Select MY PROFILE from the software drop-down menu.





c. Access the "My products" section.



d. Click on the pencil icon.

MY PRO My data	My pro		
My data	My pro		
		ducts	Tomor
MY PRODUCTS		🔹 🔀 🛑 ———	To mod
Do you own a Keyline duplicating machine?:			the pro
Yes	© No		
The serial number is required for 884 Decryptor Ultegra			
Do you own non-Keyline duplicators?:			
Yes	0 No		
		×	
• 15 KRY11	INE		
		- P = 0 12	MAM .
Anna Maria Welling Chara Chara Antonio		- Laure - Laure - Contract	
		MART CONTRACT	
	. 'Yes The serial number is required for 884 Decryster Ultegra Do you own non-Keyline dualicators?: . 'Yes	ти опроложение и required for BBA Decryptor Ultegra De you own non-Keyline duplicatoret: тиз то опроложение что опроложение Кисилие	_vrs



e. Select YES under the question "Do you own a Keyline duplicating machine?".



f. Select 884 MINI from the drop-down menu.





g. Insert the serial number, then click on the floppy disk icon to save the changes.



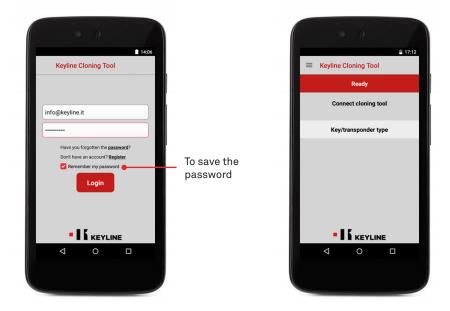
	MY PROFILE		\equiv
My data		My products	
MY PRODUCTS		× 💋	
Do you own a Keyline duplicating machine?: Ves		No	
Model:	Serial N°:		
884 Mini	17850004701		
The serial number is required for 884 Decrypto	r Ultegra		
Do you own non-Keyline duplicators?:			
• Yes		No	
		XB	
		<u>^</u>	
		. * 4	- 1 () 1024.4M 9/30/2014
			a second
and and search statements that it the		Marrow Libbarrow "Marrows Million Marrow	the transfilm
			5
the second secon			indiana cuntana
		and the second se	



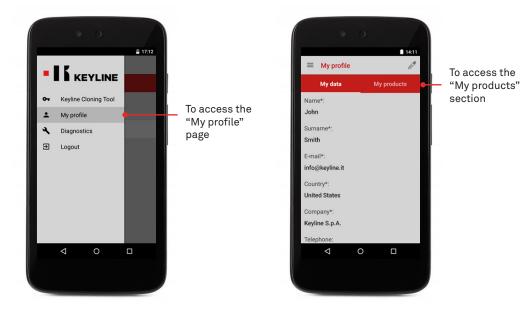
THROUGH THE APP

Procedure:

a. Launch the program and log in to the App.

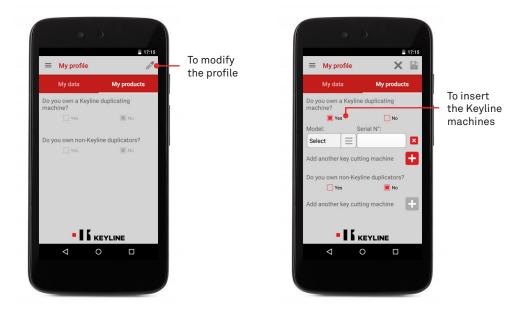


b. Select MY PROFILE from the left side slider menu, then access the "My products" section.

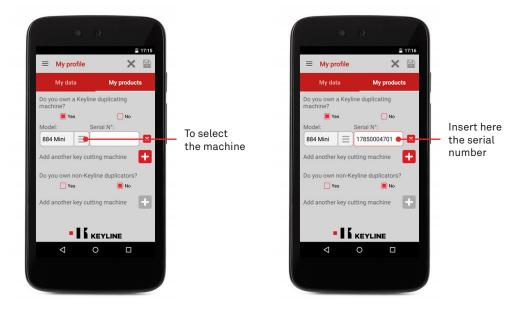




c. Click on the pencil icon and select YES under the question "Do you own a Keyline duplicating machine?".

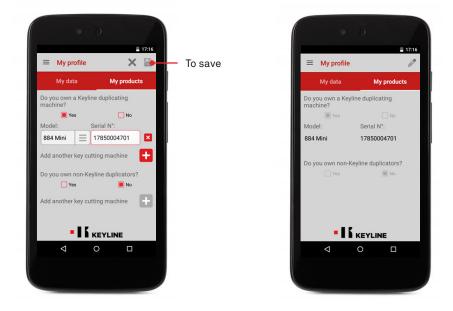


d. Select 884 MINI from the drop-down menu, then insert the serial number.





e. Click on the floppy disk icon to save the changes.





UNLINK TO YOUR ACCOUNT

THROUGH THE PC

Procedure:

a. Launch the program and log in to the software.

-	-	-	
N Kyster Conny Tost 10.00	KEYLINE CLONING TOOL		
	Info is keyline.it Have you forgotten the password? Login		_ To save the password
• م		- P at 6 1024AM	
* WIRELESS *+C +D			

b. Select MY PROFILE from the software drop-down menu.





c. Access the "My products" section.

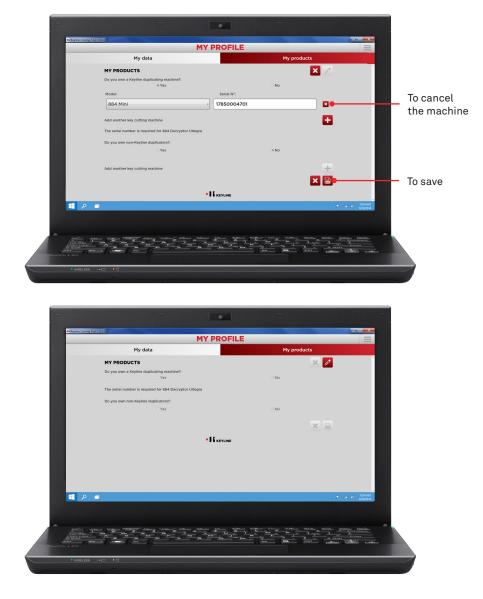


d. Click on the pencil icon.





e. Cancel the machine you want to unlink from your account by clicking on the "X" next to the serial number box, then click on the floppy disk icon to save the changes.

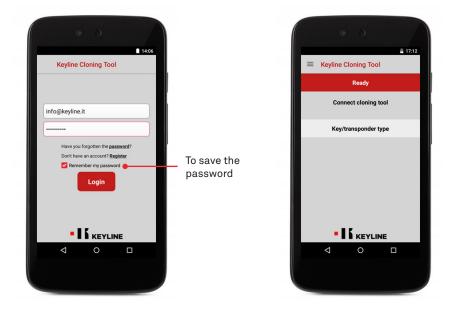




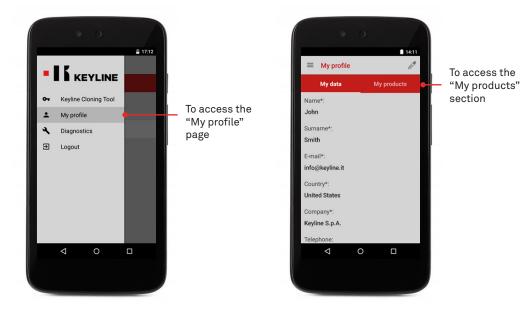
THROUGH THE APP

Procedure:

a. Launch the program and log in to the App.

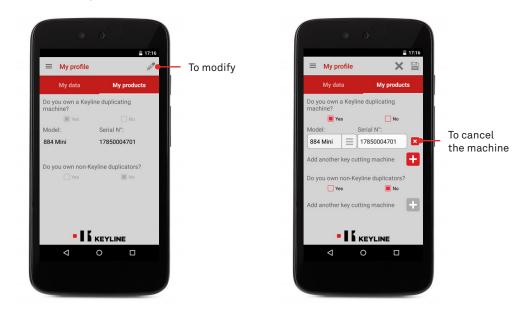


b. Select MY PROFILE from the left side slider menu, then access the "My products" section.

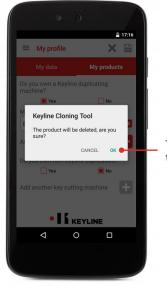




c. Click on the pencil icon and cancel the machine you want to unlink from your account by clicking on the "X" next to the serial number box.



d. Click on OK to confirm that you want to cancel the machine from your account.



To confirm the deletion



e. Click on the floppy disk icon to save the changes.

